### Features Clamping Surge Protector

- Surge protector (voltage clamp) for RIA12 and NF F01-510 transients
- Output follows input up to the clamp voltage
- Max. load = 20W, 150W or 300W
- -40°C to + 95°C Operating temperature
- Board-mount module

#### Description

The RSPxxx-168 is a surge protector module designed to protect DC/DC converters from railway over-voltage transients up to 385VDC.

The output voltage tracks the input voltage in the range of 40-165VDC, thereafter the output voltage is clamped to 168VDC.

The **RSP20-168** is a DIP24 module that can be simply inserted in series with the input of the RP08-110xxSAW, RP08-110xxDAW, RP20-110xxSFR and RP20-110xxDFR converter families to make them compliant to both RIA12 and NF F 01-510 surge immunity specifications.

The **RSP150-168** is a board-mount module that can be simply inserted in series with the input of the RP40-110xxSFR, RP40Q-110xxSRUW, RP60Q-110xxSRUW, RP75H-110xxSRW, RP90Q-110xxSRW, RPA100H-110xxSRUW, RPA120H-110xxSRW and RP120Q-110xxSRW converter families to make them compliant to both RIA12 and NF F 01-510 surge immunity specifications.

The **RSP300-168** is a board-mount module that can be simply inserted in series with the input of the RP180H-110xxSRW, RPA200H-110xxSRUW and RP240H-110xxSRW converter families to make them compliant to both RIA12 and NF F 01-510 surge immunity specifications.

Selection Guide				
Part Number	Input Voltage Range [VDC]	Clamping Voltage [VDC]	Output Power Range [W]	Max. Input Voltage 20ms [VDC]
RSP20-168	40-160	168	0-20	385
RSP150-168	40-160	168	0-150	385
RSP300-168	40-160	168	0-300	385

### RECOM A c c e s s o r y

### **RSPxxx-168**



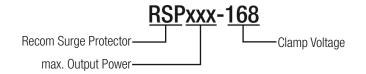
### Clamping Surge Protector





compliant to RIA12 and NF F 01-510 Surge Susceptibility

#### **Model Numbering**



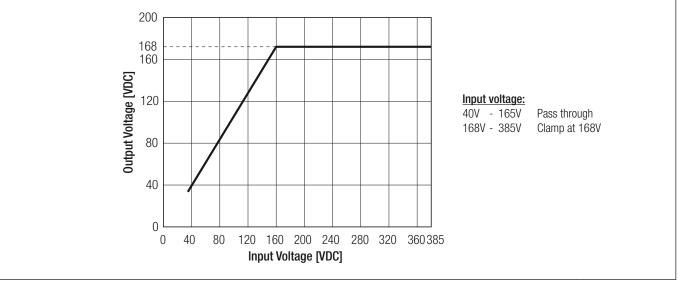
# RSPxxx-168

**Specifications** (measured @ Ta= 25°C, nom. Vin, full load and after warm-up unless otherwise stated)

### **Series**

Parameter		Condition	Min.	Тур.	Max.
Input Voltage Range				110VDC	160VDC
Minimum Operating Voltage				36VDC	
		20ms max.			385VDC
Transient Voltage		100ms max.			176VDC
		1s max.			165VDC
		RSP20-168	OW		20W
Continuous Power Range		RSP150-168	OW		150W
		RSP300-168	OW		300W
In-circuit Voltage Drop	100% load @	RSP20-168		40mV	
	100% load @	RSP150-168		70mV	
	TIUVDC	110VDC RSP300-168		300mV	

#### **Transfer Function**



#### PROTECTIONS

The surge protector can be used for 72V, 96V and 110V battery systems in railway applications. Input range of DC-DC converter also has to meet 72V, 96V and 110V system input range.

	EN50	155 Standa	ard	RIA12 Standard			NF F 01-510 Standard					
Nominal Input	Permanent Input Range (0.7-1.25Vin)	Brownout 100ms (0.6Vin)	Transient 1s (1.4Vin)	Permanent Input Range (0.7-1.25Vin)	Brownout 100ms (0.6Vin)	Transient 1s (1.5Vin)	Transient 20ms (3.5Vin)	with RSP	Permanent Input Range	Brownout 100ms (0.5Vin)	Transient 100ms	with RSP
72V	50.4-90V	43.2V	100.8V	50.4-90V	43.2V	112.5V	252V	168V	50-90V	36V	115V	115V
96V	67.2-120V	57.6V	134.4V	67.2-120V	57.6V	144V	336V	168V	-	-	-	-
110V	77-137.5V	66V	154V	77-137.5V	66V	165V	385V	168V	77-137V	55V	176V	168V

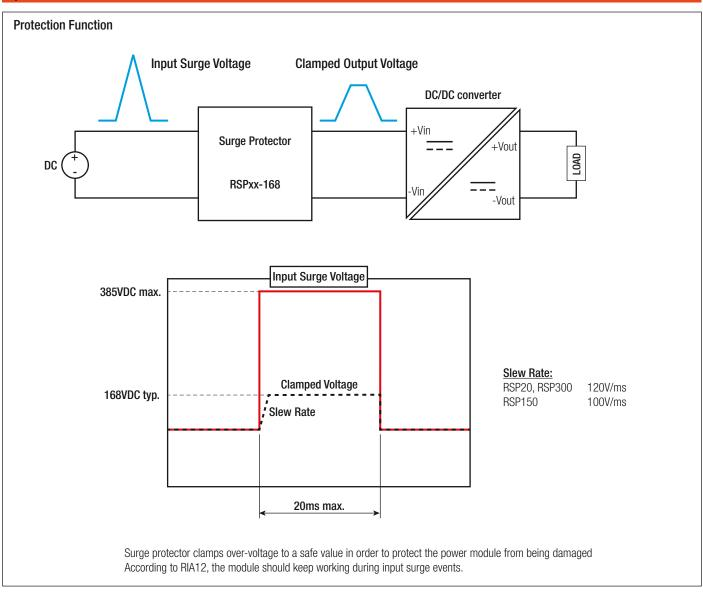
Notes:

Note1: For information about input fuse refer to Installation and Application on page P-5

continued on next page

# RSPxxx-168 Series

**Specifications** (measured @ Ta= 25°C, nom. Vin, full load and after warm-up unless otherwise stated)

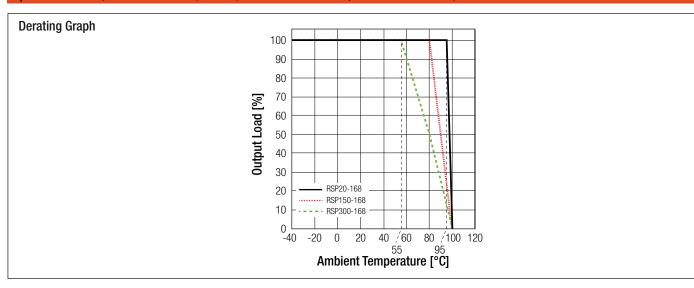


ENVIRONMENTAL					
Parameter	Cond	lition	Value		
Operating Temperature Range	without derating @ natural convection 0.1m/s	RSP20-168 RSP150-168 RSP300-168	-40°C to +95°C -40°C to +80°C -40°C to +55°C		
Maximum Case Temperature			+105°C		
Operating Humidity	non-con	densing	5% to 95% RH		
Vibration			according to MIL-STD-810F standard		
Thermal Shock			according to MIL-STD-810F standard		

continued on next page

# RSPxxx-168 Series

Specifications (measured @ Ta= 25°C, nom. Vin, full load and after warm-up unless otherwise stated)

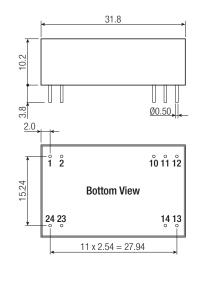


SAFETY AND CERTIFICATIONS COMPLIANCE				
Certificate Type (Safety)	Standard			
General Specifications for Protection of Traction and Rolling Stock Electronic Equipment from Transients and Surges in DC Control Systems	meets UK BRB/RIA12			
Railway Rolling Stock Environmental Conditions Sustained or Produced by Assemblies or Components in Vehicles	meets NF F 01-510			

DIMENSION and PHYSICAL CHARACTERISTICS					
Туре	Value				
case	non-conductive black plastic, (UL94 V-0)				
potting	epoxy, (UL94 V-0)				
base	non-conductive black plastic, (UL94 V-0)				
RSP20-168	31.8 x 20.3 x 10.2mm				
RSP150-168 and RSP300-168	40.6 x 25.4 x 10.2mm				
RSP20-168	14g typ.				
RSP150-168 and RSP300-168	22g typ.				
	TypecasepottingbaseRSP20-168RSP150-168 and RSP300-168RSP20-168				

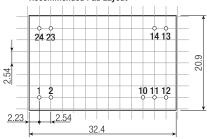
#### Dimension Drawing (mm)

RSP20-168





Recommended Pad Layout



Pin Connections		
Pin #	Single	-

Pin #	Single				
1,2	+Vin				
10, 11, 12	+Vout				
13, 14	-Vout				
23, 24	-Vin				
Pin Pitch Tolerance $\pm 0.25$ mm Pin dimension tolerance $\pm 0.1$ mm XX.X $\pm 0.5$ mm XX.XX $\pm 0.25$ mm					
Recommended Pad Layout:					

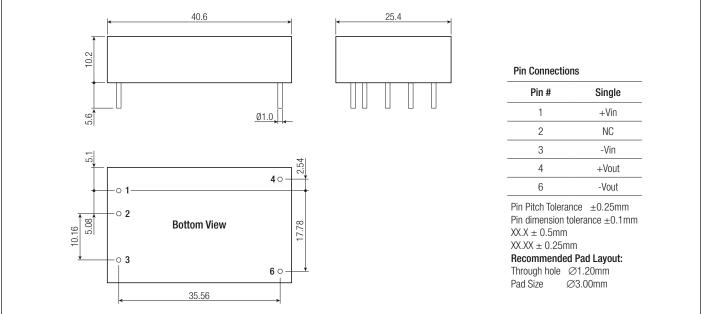
Through hole Ø0.70mm Pad Size Ø1.30mm

# RSPxxx-168

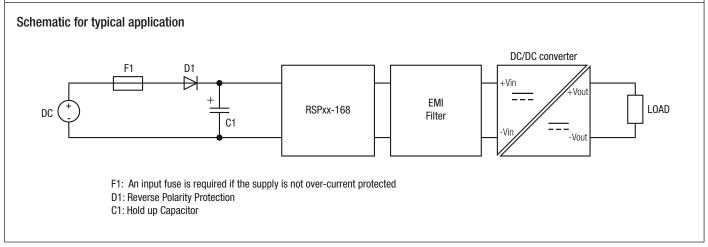
Specifications (measured @ Ta= 25°C, nom. Vin, full load and after warm-up unless otherwise stated)

### **Series**





#### INSTALLATION and APPLICATION



PACKAGING INFORMATION						
Parameter		Туре	Value			
Packaging Dimension (LxWxH)	tubo	RSP20-168	255.0 x 21.8 x 16.5mm			
	tube	RSP150-168 and RSP300-168	290.0 x 43.5 x 19.7mm			
		RSP20-168	7pcs			
Packaging Quantity	RSF	150-168 and RSP300-168	10pcs			
Storage Temperature Range			-55°C to +125°C			
Storage Humidity		non-condensing	5% to 95% RH			

The product information and specifications may be subject to changes even without prior written notice. The product has been designed for various applications; its suitability lies in the responsibility of each customer. The products are not authorized for use in safety-critical applications without RECOM's explicit written consent. A safety-critical application is an application where a failure may reasonably be expected to endanger or cause loss of life, inflict bodily harm or damage property. The applicant shall indemnify and hold harmless RECOM, its affiliated companies and its representatives against any damage claims in connection with the unauthorized use of RECOM products in such safety-critical applications.